### UNITED STATES SECURITIES AND EXCHANGE COMMISSION WASHINGTON, D.C. 20549

#### FORM 6-K

### REPORT OF FOREIGN PRIVATE ISSUER PURSUANT TO RULE 13a-16 OR 15d-16 OF THE SECURITIES EXCHANGE ACT OF 1934

For the month of April 2024

Commission File Number 001-41631

#### **Xiao-I Corporation**

(Translation of registrant's name into English) 5/F, Building 2, No. 2570 Hechuan Road, Minhang District Shanghai, China 201101

(Address of principal executive offices)

Indicate by check mark whether the registrant files or will file annual reports under coverage of the coverage	cover of Form 20-F or Form 40-F:		
Form 20-F ⊠	Form 40-F □		

#### **Company Presentation**

On March 27, 2024, the Company posted its company presentation to the Company's IR website, https://ir.xiaoi.com. This presentation is also attached hereto as Exhibit 99.1. The Company plans to use its IR website to disseminate future updates to its company presentation and does not intend to furnish a Form 6-K alerting investors each time the presentation is updated.

The furnishing of the attached company presentation is not an admission as to the materiality of any information therein. The information contained in the company presentation is summary information that is intended to be considered in the context of more complete information included in the Company's filings with the Securities and Exchange Commission (the "SEC") and other public announcements that the Company has made and may make, by press release or otherwise, from time to time. The Company undertakes no duty or obligation to update or revise the information contained in this report, although it may do so from time to time as its management believes is appropriate. Any such updating may be made through the filing or furnishing of other reports or documents with the SEC, through press releases, by updating its website or through other public disclosures.

#### Forward-Looking Statements

The Company cautions that statements included in this report that are not a description of historical facts are forward-looking statements. Forward-looking statements include statements concerning plans, objectives, goals, strategies, future events or performance, and underlying assumptions and other statements that are other than statements of historical facts. When the Company uses words such as "may," "will," "intend," "should," "believe," "expect," "anticipate," "project," "estimate" or similar expressions that do not relate solely to historical matters, it is making forward-looking statements. Forward-looking statements are not guarantees of future performance and involve risks and uncertainties that may cause the actual results to differ materially from the Company's expectations discussed in the forward-looking statements. These statements are subject to uncertainties and risks including, but not limited to, the following: the Company's ability to achieve its goals and strategies, the Company's future business development, including its financial conditions and results of operations, product and service demand and acceptance, reputation and brand, the impact of competition and pricing, changes in technology, government regulations, fluctuations in general economic and business conditions in China, and assumptions underlying or related to any of the foregoing and other risks contained in reports filed by the Company with the U.S. Securities and Exchange Commission ("SEC"). For these reasons, among others, investors are cautioned not to place undue reliance upon any forward-looking statements in this report. Additional factors are discussed in the Company's filings with the SEC, including under the section entitled "Risk Factors" in its annual report on Form 20-F, as amended, filed with the SEC on August 10, 2023, as well as its current reports on Form 6-K and other filings, all of which are available for review at www.sec.gov. The Company undertakes no obligation to publicly revise these forward-looking s

### EXHIBIT INDEX

Exhibit	
Exhibit Number	Description
99.1	Company Presentation
	2

### SIGNATURES

Pursuant to the requirements of the Securities Exchange Act of 1934, the registrant has duly caused this report to be signed on its behalf by the undersigned, thereunto duly authorized.


Date: April 1, 2024 Xiao-I Corporation

By: /s/ Hui Yuan

Name: Hui Yuan

Title: Chief Executive Officer





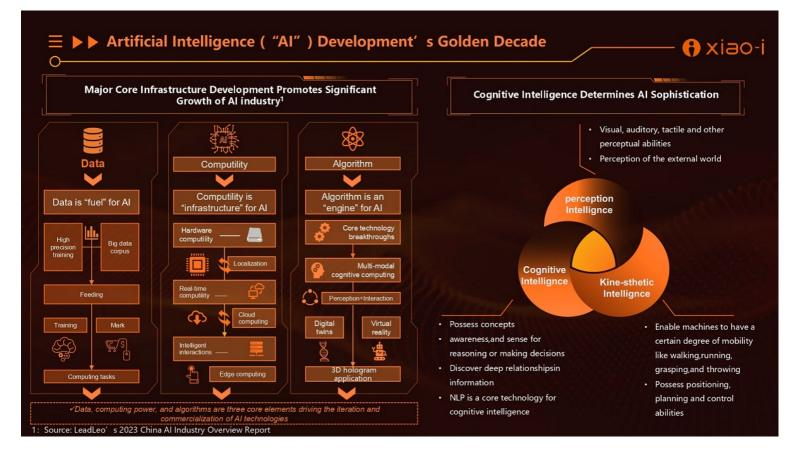
This presentation has been prepared by Xiao-I Corporation (the 'Company") and is intended solely for investors that are institutional accredited investors as defined under the Securities Act of 1933, as amended, and rules and regulations promulgated thereunder. Any investment or investment activity to which this presentation relates is or will be available only to, and may be engaged in only with such investors.

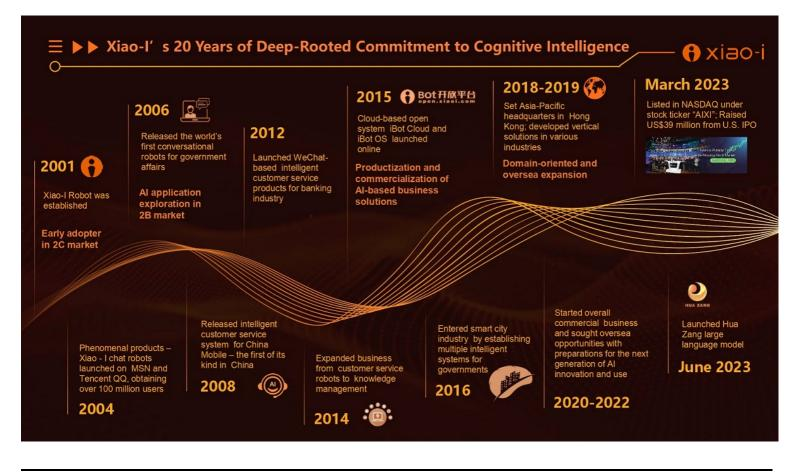
This presentation does not constitute an offer to sell, a solicitation of an offer to buy, or a recommendation to purchase securities of the Company. No such offering or securities shall be made except by means of a prospectus meeting the requirements of section 10 of the Securities Act or an exemption therefrom. The contents of this presentation have not been reviewed by any regulatory authority in any jurisdiction. The Company, its management, advisors, representatives and their respective affiliates expressly disclaim any liability whatsoever for any loss howsoever arising from any information presented or contained in this presentation, or from any opinion expressed by the presenters. You must make your own assessment of the relevance, accuracy and adequacy of the information contained in this presentation and must make such independent investigation as you may consider necessary or appropriate as to the merit and suitability of an investment in the securities of the Company, including without limitation by obtaining independent legal tax, accounting, financial, credit and other related advice prior to making any such investment. This presentation does not purport to contain all of the information that may be required to evaluate an investment in the securities of the Company and should not be relied upon to form the basis of, nor be relied on in connection with, any commitment or investment decision whatsoever. This presentation is intended to present background information about the Company and is not intended to provide complete disclosure.

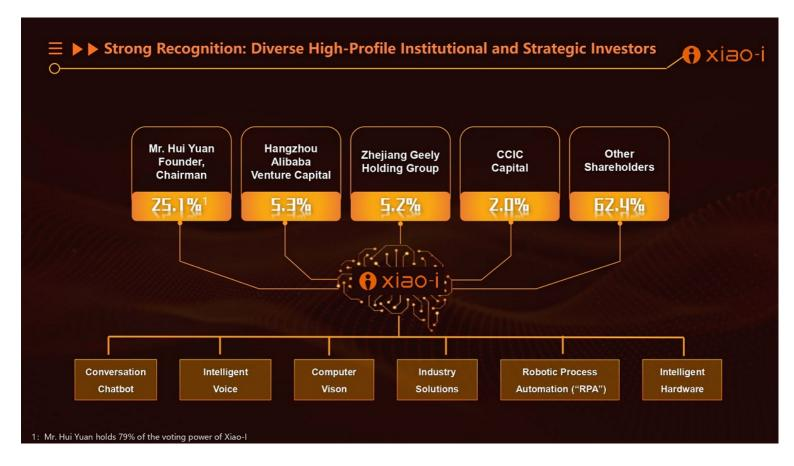
This presentation includes statements that are forward-looking statements. These forward-looking statements involve known and unknown risks and uncertainties and are based on the Company's current expectations and projections about future events that the Company believes may affect its financial condition, results of operations, business strategy and financial needs. Investors can identify these forward-looking statements by words or phrases such as "anticipate," "estimate," "plan," "project," "continuing," "ongoing," "expect," "we believe," "we intend," "may," "should," "will," "could" and similar expressions.

The Company undertakes no obligation to update or revise publicly any forward-looking statements to reflect subsequent occurring events or circumstances, or changes in its expectations, except as may be required by law. Although the Company believes that the expectations expressed in these forward-looking statements are reasonable, it cannot assure you that such expectations will turn out to be correct, and the Company cautions investors that actual results may differ materially from the anticipated results and encourages investors to review other factors that may affect its future results in the Company's registration statement and other filings with the U.S. Securities and Exchange Commission.

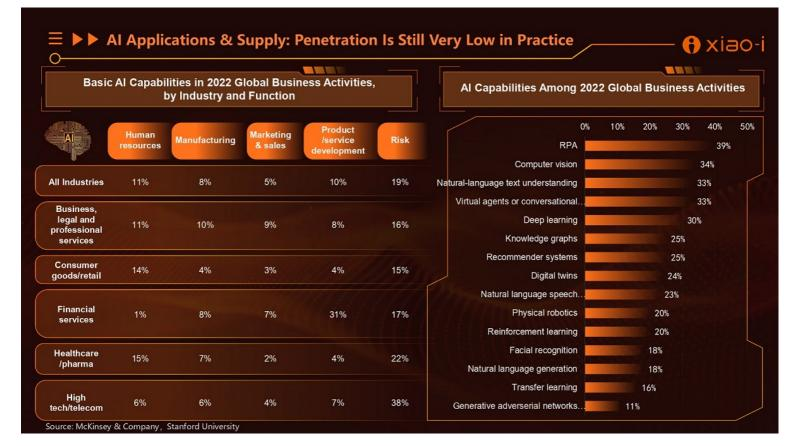


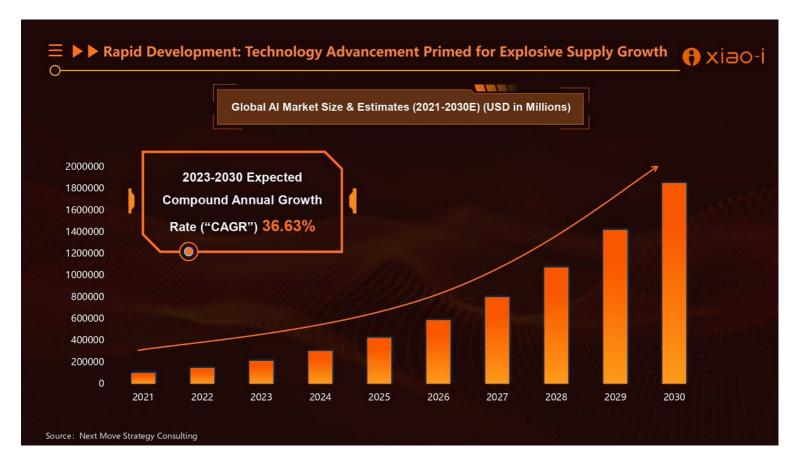


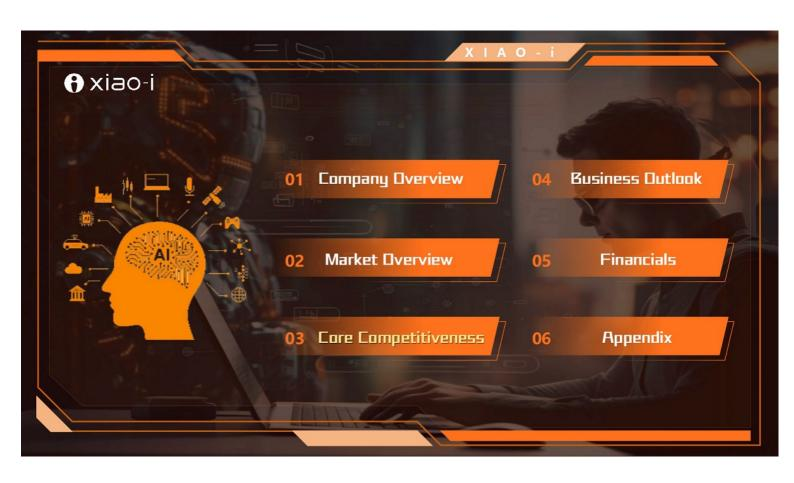
















### **Industry Standard Developer**



f xiao-i

- Led the drafting and establishment of 1 international standard, 3 national standards, and 1 industry association standard.
- Participated in the drafting and establishment of 1 national standard and 4 industry association standards.

20 YEARS OF DEEP-ROOTED COMMITMENT TO COGNITIVE INTELLIGENCE



IP

200+

Registered invention patents

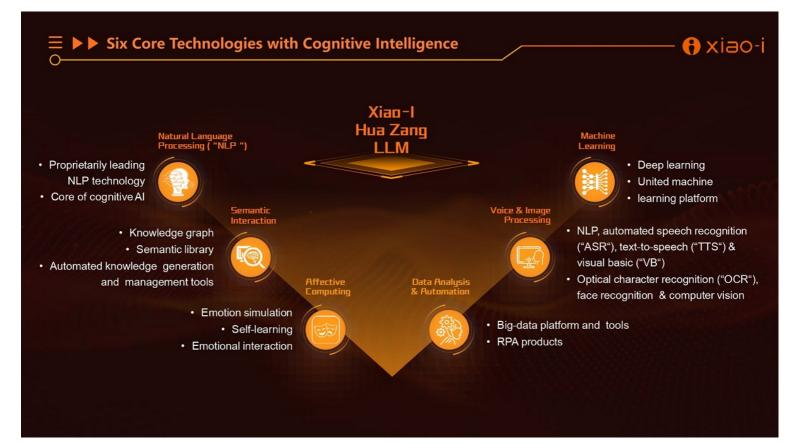
100+

Al copyrights



### **Professional Service Team**

- Professional service teams across China (10 teams in major cities and regions)
- Full support by training, quality checks, and periodic updates





Allenges and low service Knowledge Management System Challenges
Unstandardized knowledge

w service
business
id tools

Unstandardized knowledge
system, incomplete business
process, limited service capability

Solutions
Automated knowledge
generation, service robot, multimodel data warehouse

Smart City Government Services

n-oeix 🚯

Challenges
Low population density,
imperfect social security, lack
of professional lawyers

Solutions
Online self-service league service system & 24H smart kiosk of league consulting

Financial Institutions

8 of China's Top 10 Banks; 6 of China's Top 10 Insurance Companies; Global FSI also in the list **Telecom Operators** 

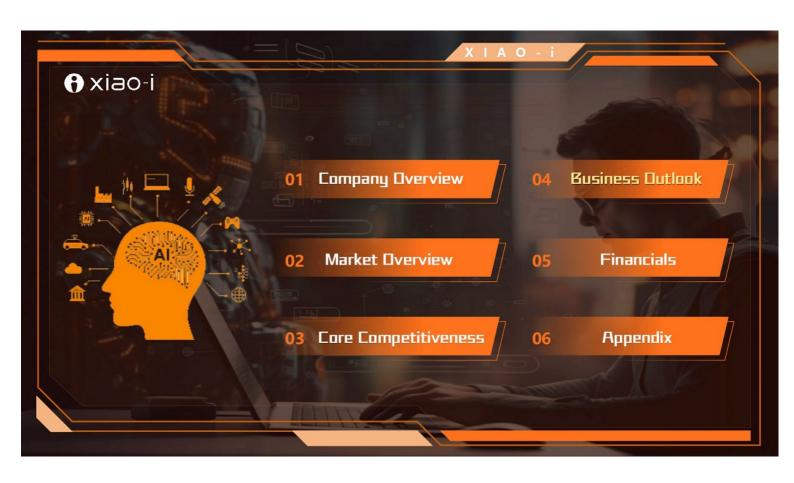
China's Top 3 Telecom Operators **Government Agencies** 


Smart City Clients: Multiple Government Agencies Other Industries

Diversified Industrial
Clients. **Top Players** in
E-commerce,
Manufacturing, Airlines &
Logistics OTA

**Outside Mainland China** 

International Clients outside Mainland China







# ▶ ► Competitive Edges of Hua Zang LLM: Controllable, Customizable, Deliverabl



### Xiao-I's cognitive LLM capabilities and their significance

- We 've added more engineering capabilities that were based on fine-tuning the LLM's capabilities. This can directly connect to business systems and combine a large model with commercial applications.
- Controllable output content that can be quickly delivered to customers' systems, reflecting our target of being "Controllable, Customizable, Deliverable."
- Achieving a win-win through both technological enhancements and successful commercial implementation.

### Controllable

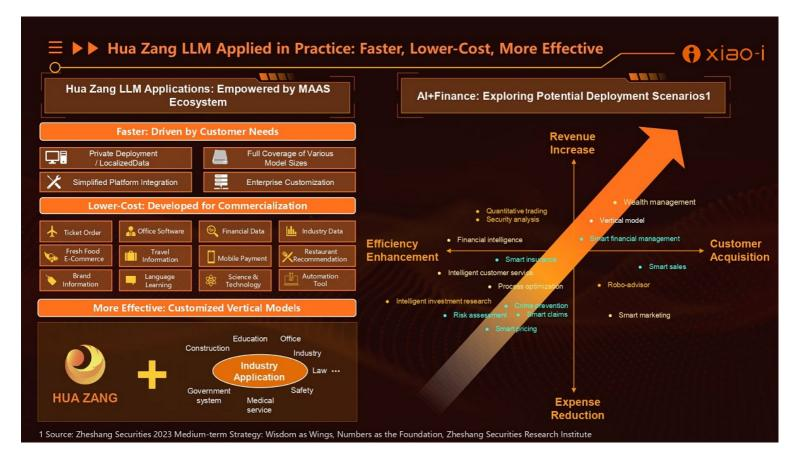
Based on clients' business systems, documents, and demands, we can control output content to meet the requirements of generated content, data security, model algorithm design, and operational standards.

### Customizable

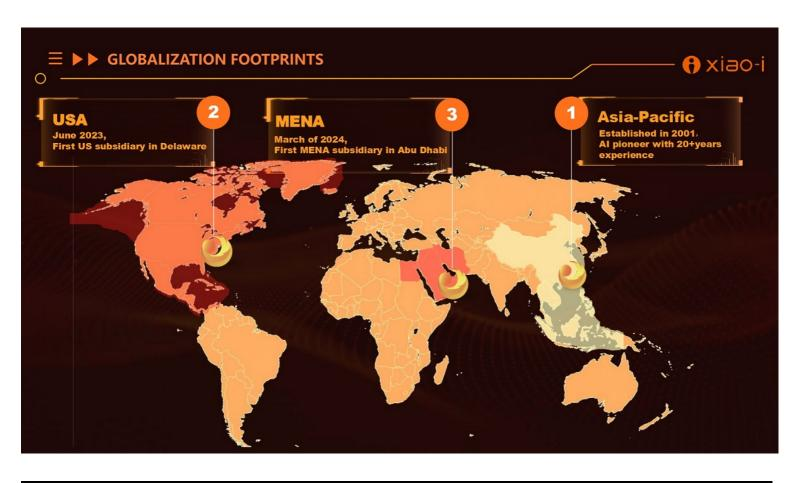
We offer diverse application capabilities. Based on clients' needs, we can customize and tailor to multiple platforms and languages, fulfilling demands for customized business solutions.

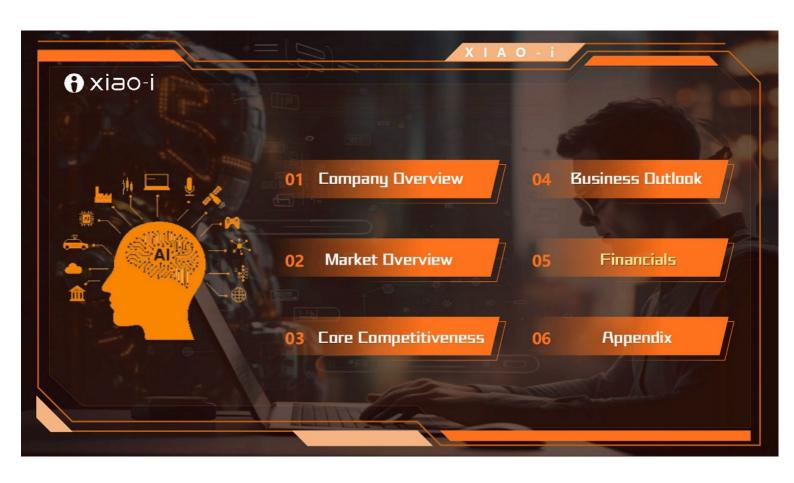
#### Deliverable

The large model can be applied in various industries, including smart customer services, construction, smart cities, and more.













# Unaudited Consolidated Statements of Operations and Comprehensive Income/(Loss) ੑ ҳiӚѺ-i

(in U.S. dollars, except for share and per share data, or otherwise noted)

	For the six months ended June 30,			
	2022		2023	
Sale of software products	\$ 1,397,996	\$	535,004	
Sale of hardware products	18,431		30,175	
Technology development service	6,296,844		1,763,797	
M&S service	1,497,871		1,426,784	
Sale of cloud platform products	3,648,339		22,719,659	
Net revenues	12,859,481		26,475,419	
Cost of revenues	(3,720,705)		(6,005,898)	
Gross profit	9,138,776		20,469,521	
Operating expenses:				
Selling expenses	(2,094,124)		(2,377,409)	
General and administrative expenses	(1,725,928)		(2,070,052)	
Research and development expenses	(3,669,196)		(29,649,703)	
Total operating expenses	(7,489,248)		(34,097,164)	
ncome/(Loss) from operations	1,649,528		(13,627,643)	
Other loss:				
Investment losses	(121,618)		(225,351)	
Interest expense	(1,202,391)		(1,570,847)	
Other income, net	44,160		525,431	
Total other loss	(1,279,849)		(1,270,767)	
ncome/(Loss) before income tax expense	369,679		(14,898,410)	
Income tax expense	220,820		(3,871,118)	
Net income/(loss)	\$ 590,499	\$	(18,769,528)	
Net loss attributable to non-controlling interests	(2,674)		(173,782)	
Net income/(loss) attributable to XIAO-I CORPORATION shareholders	593,173		(18,595,746)	
Other comprehensive income/(loss)				
Foreign currency translation change, net of nil income taxes	145,129		507,422	
Total other comprehensive income/(loss)	145,129		507,422	
Total comprehensive income/(loss)	\$ 735,628	\$	(18,262,106)	

# **Unaudited Consolidated Balance Sheets**



(in U.S. dollars, except for share and per share data, or otherwise noted)

	As of December 31,		As of June 30,
		2023	
Assets			
Current assets:			
Cash and cash equivalents	\$	1,026,245 \$	4,746,836
Accounts receivable, net		41,362,705	16,025,831
Amounts due from related parties		346,517	
Inventories		768,216	701,119
Contract costs		2,012,309	1,936,073
Advance to suppliers		1,115,672	1,586,618
Deferred offering costs		1,330,902	
Prepaid expenses and other current assets, net		460,854	6,656,705
otal current assets		48,423,420	31,653,182
ion-current assets:			
Property and equipment, net		219,470	313,953
Intangible assets, net		637,114	557,995
Long-term investment		2,852,492	3,187,416
Right of use assets		865,399	969,400
Deferred tax assets, net		3,888,574	
Prepaid expenses and other, non-current assets		3,697,675	3,616,218
Amount due from related parties-non current			11,018,714
otal non-current assets		12,160,724	19,663,696
OTAL ASSETS	\$	60,584,144 \$	51,316,878
Commitments and Contingencies			

# **Unaudited Consolidated Balance Sheets**



(in U.S. dollars, except for share and per share data, or otherwise noted)

	As of December 31,	As of June 30,		
	2022		2023	
Liabilities				
Current liabilities:				
Short-term borrowings	\$ 18,784,459	\$	16,548,757	
Accounts payable	9,180,532		7,222,235	
Amount due to related parties-current	896,431		742,714	
Deferred revenue	2,553,808		3,444,636	
Convertible loans	3,754,269			
Accrued expenses and other current liabilities	17,006,713		9,214,618	
Lease liabilities, current	435,462		458,018	
Total current liabilities	52,611,674		37,630,978	
Non-current liabilities:				
Amount due to related parties-non current	8,581,743		7,573,563	
Accrued liabilities, non-current	8,073,912		5,194,843	
Lease liabilities, non-current	300,974		392,436	
Total non-current liabilities	16,956,629		13,160,842	
TOTAL LIABILITIES	69,568,303		50,791,820	
Shareholders' deficit				
Ordinary shares (par value of \$0.00005 per share; 1,000,000,000 shares authorized as of December 31, 2022 and June 30, 2023, respectively; 22,115,592 and 24,015,592 shares issued and outstanding as of December 31,2022 and June 30, 2023, respectively)	\$ 1,106	\$	1,201	
Additional paid-in capital	75,621,294		108,762,797	
Statutory reserve	237,486		237,486	
Accumulated deficit	(78,483,156)		(102,449,177)	
Accumulated other comprehensive loss	(3,262,666)		(2,852,695)	
XIAO-I CORPORATION shareholders' (deficit)/equity	(5,885,936)		3,699,612	
Non-controlling interests	(3,098,223)		(3,174,554)	
Total shareholders' (deficit)/equity	(8,984,159)		525,058	
TOTAL LIABILITIES AND SHAREHOLDERS' (DEFICIT)/EQUITY	\$ 60,584,144	\$	51,316,878	